#### **Education in Eastford**


Education is critical to our economic well-being.

Our children are our future.











Many wonderful academic activities occur daily at Eastford Elementary School.

# Everyday learning and special events contribute to a positive and productive school community.










### Eastford Elementary School

### High School Choices

Planning for the Future



# Can Eastford continue to afford the PK-8 School?

Issue 2: Should Eastford designate another or different high school for tuition and transportation?



#### Numbers

- •Eastford School has 164 students Preschool-Grade 8.
- •In 2008-2009, there were 185 students.



#### **Numbers**

- Eastford has 44 students at Woodstock Academy and 14 students at other high schools.
- •In 2008-2009, there were 91 Eastford students at Woodstock Academy and 16 at other high schools.



#### Issue Number 1

Educational Expenses are Increasing State Aid (Educational Cost Sharing) is declining.



# **Eastford Per Pupil Expenditures**



- According to state reports, in Eastford, the net current expenditures per pupil (2016-17) is \$20,747. This includes expenditures for high school students.
- Of the 219 CT District reports, only 20 spend more than Eastford per pupil.

### Eastford Per Pupil Expenditures: Past and Present



		Average	Net Current
		Daily	Expenditures Per Pupil
		Membership	NCEP
	NCE	(ADM)	(Col 1 /
	Net Current	Student	Col 2)
	Expenditures	Attendance	
2008-09 2016-17	3,694,038 3,861,558		13,904.61 20,746.56
2010-17	3,001,330	100.13	20,740.30
Difference	167,520	-80	6,842





2010	3,603,634	(.083)% Decrease		
2011	\$3,603,634	0% Increase		
2012	\$3,603,634	0% Increase		
2013	\$3,658,794	1.53% Increase		
2014	\$3,711,407	1.44% Increase		
2015	\$3,753,775	1.14% Increase		
2016	\$3,805,201	1.37% Increase		
2017	\$3,818,148	.34% Increase		
2018	\$3,818,148	0% Increase		
2019	\$3,818,148	0% Increase		

Over the past 10 years, the Eastford budget has increased a total of 6%.

### ECS funds – Educational Cost Sharing – State Aid to Eastford



			Percentage of		
		Eastford	<b>Budget covered</b>		
	ECS Total	Budget	with state funds		
2008-09	1,109,866	\$3,633,535	30.55%		
2009-10	951,531	\$3,603,634	26.40%		
2010-11	951,533	\$3,603,634	26.40%		
2011-12	1,109,873	\$3,603,634	30.80%		
2012-13	1,116,844	\$3,658,794	30.52%		
2013-14	1,116,844	\$3,711,407	30.09%		
2014-15	1,116,844	\$3,753,775	29.75%		
2015-16	1,115,561	\$3,805,201	29.32%		
2016-17	1,092,027	\$3,818,148	28.60%		
2017-18	950,624	\$3,818,148	24.90%		

2018-19	1,003,971	\$3,818,148	26.29%
---------	-----------	-------------	--------

appropriated by the legislature

Note: in 2017-18, \$1,037,287 was appropriated by the legislature. The governor held back \$86,663

In 2009-10 and 2010-11, the District received Stimulus funds to supplement ECS.

#### **Issue Number 2**

Community Members wonder whether Woodstock Academy should remain the primary high school choice for Eastford students.







- Most Eastford students have been attending Woodstock Academy since the 1930s.
- Eastford has representation on the Woodstock Academy Board of Trustees (one elected official and others as alumni)
- The Eastford Board of Education pays tuition for each Eastford student who attends Woodstock Academy.



# Woodstock Academy Overall Stats - 2018-19 Profile

- 18 AP Courses; 227 students took 377 AP exams
- 60 AP Scholars, 3 National AP Scholars
- 24 College dual enrollment courses
- Mean SAT scores (99% participation)
   Mathematics 535
  - Evidenced Based Reading and Writing 555

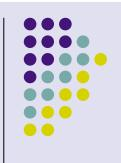
### **Woodstock Academy** Career Clusters/ Technology **Education Facilities include:**



- Makerspace (variety Camera Studio of tools for creating designing)
- SPIROL STEAM Center (science, technology, engineering, arts, and mathematics)
- Engineering lab

- Recording Studio
- Animation/game programing lab,
- Culinary lab, bakery

# Woodstock Academy Recent Changes



- Acquired South Campus which provided specialized classroom spaces for the arts, PE, World Languages and others
- Boarding Students represent about 12% of the student body.
- Dedicated funds to Provide Late Buses to sending towns.



The Latest Academic Report to the Eastford Board (January 2018) showed the following about <u>Eastford students</u>

- 100% graduation rate
- Average SAT scores were higher than the state average and higher than WA average
- Two of top three students in class were from Eastford
- Eastford Valedictorians: 2018, 2017.
   Salutatorians: 2017, 2006







- Not governed by an elected municipal Board
- Independent school accreditation
- Past discussion about joining independent schools athletic league



#### **Woodstock Academy Tuition**

	Woodstock Academy tuition	Increase or Decrease	Eastford Enrollment at WA	Total Tuition Eastford paid to WA	Increase or Decrease	Total Eastford budget	Percentage of Budget represented by WA tuition
2008-2009	\$10,277		96	\$986,592		\$3,467,468	28%
2018-2019	\$13,892	35%	46*	\$639,032	-35%	\$3,818,151	17%

\*2017-18 enrollment

# Eastford Elementary School





# Woodstock Academy



# OPTIONS FOR THE FUTURE

#### Small Group Agenda

- General Discussion
- Choices
- Common Ground
- Areas of Disagreement
- Questions and Concerns
- Next Steps



#### Approach 1:.

The economies of scale for running the elementary school are of concern. Eastford should explore partnering with another district in the future.



#### Approach 2:

Maintain the elementary school for Eastford students. Expand options for managing costs.



#### Approach 3:

Maintain Woodstock Academy as the primary designated high school.



#### Approach 4:

Expand or replace the designated high school(s) to which Eastford pays tuition and transports students.



## Approach 5 or 6 Other Options





# **Eastford Elementary School: What to do?**

We are here to consider choices for the students of Eastford.



### Thank you

## Thank you for participating!



Funds for this evening provided by Community Foundation of Eastern Connecticut